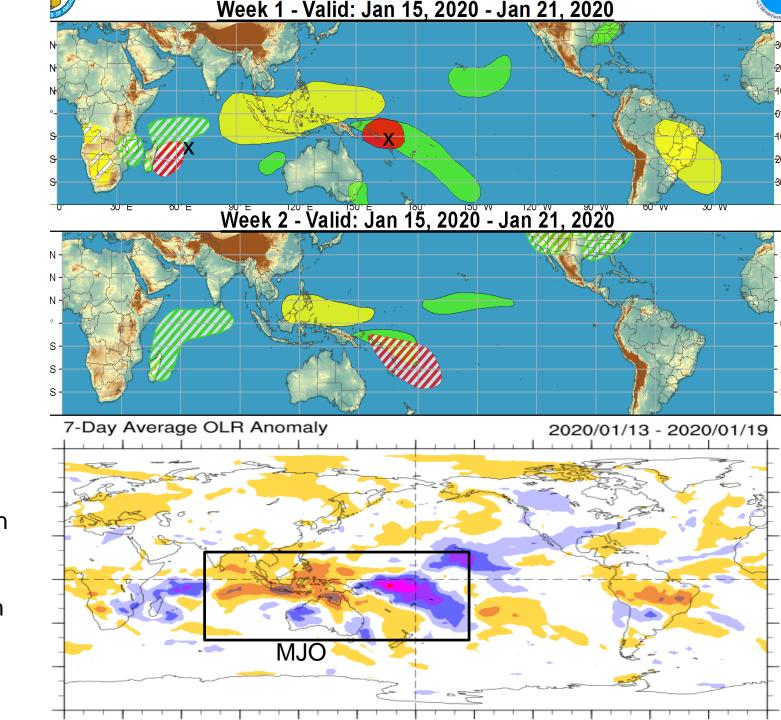
Global Tropics Hazards And Benefits Outlook 1/21/2020

Brad Pugh

<u>Outline</u>

- 1. Review of Recent Conditions
- 2. Synopsis of Climate Modes
- 3. GTH Outlook and Forecast Discussion
- 4. Connections to U.S. Impacts

Outlook Review



Cool shading More clouds/rain

Warm shading Less clouds/rain

Synopsis of Climate Modes

ENSO: (January 9, 2020 Update)

- ENSO Alert System Status: Not Active
- ENSO-neutral is favored during the Northern Hemisphere spring (~60% chance), continuing through summer 2020 (~50% chance).

MJO and other subseasonal tropical variability:

- The Madden-Julian Oscillation (MJO) propagated eastward from the Maritime Continent to the Pacific Ocean during mid-January but there is recent weakening.
- The MJO is forecast to provide less influence on global tropical rainfall during the next two weeks.
- A more stationary pattern of enhanced (suppressed) convection is expected to develop across the Pacific (Maritime Continent).



Global Tropics Hazards and Benefits Outlook - Climate Prediction Center







Week 2 - Valid: Jan 29, 2020 - Feb 04, 2020



Confidence Produced: 01/21/2020

Forecaster: Pugh

Tropical Cyclone Formation Development of a tropical cyclone (tropical depression - TD, or greater strength).

Above-normal temperatures 7-day mean temperatures in the upper third of the historical range.

Below-normal temperatures 7-day mean temperatures in the lower third of the historical range.

Product is updated once per week, except from 6/1 - 11/30 for the region from 120E to 0, 0 to 40N. The product targets broad scale conditions integrated over a 7-day period for US interests only. Consult your local responsible forecast agency.













IR Satellite & 200-hpa Velocity Potential Anomalies

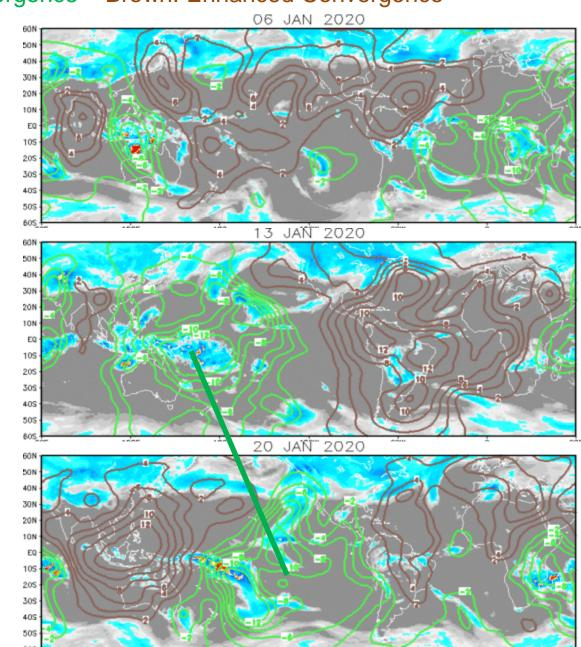
Green: Enhanced Divergence Brown: Enhanced Convergence

+IOD decayed by early January with rainfall increasing across the Maritime Continent and Australia.

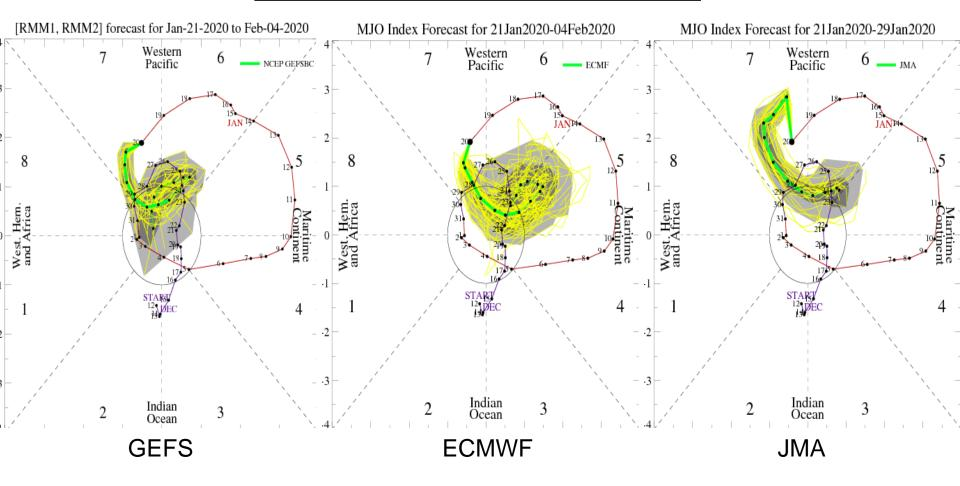
Widespread convection over the Maritime Continent and eastward. Clear Wave-1 pattern, supporting the strong MJO.

Enhanced convection shifted east across the Pacific. Suppressed convection return to the Maritime Continent.

But the Wave-1 pattern became Wave-2.

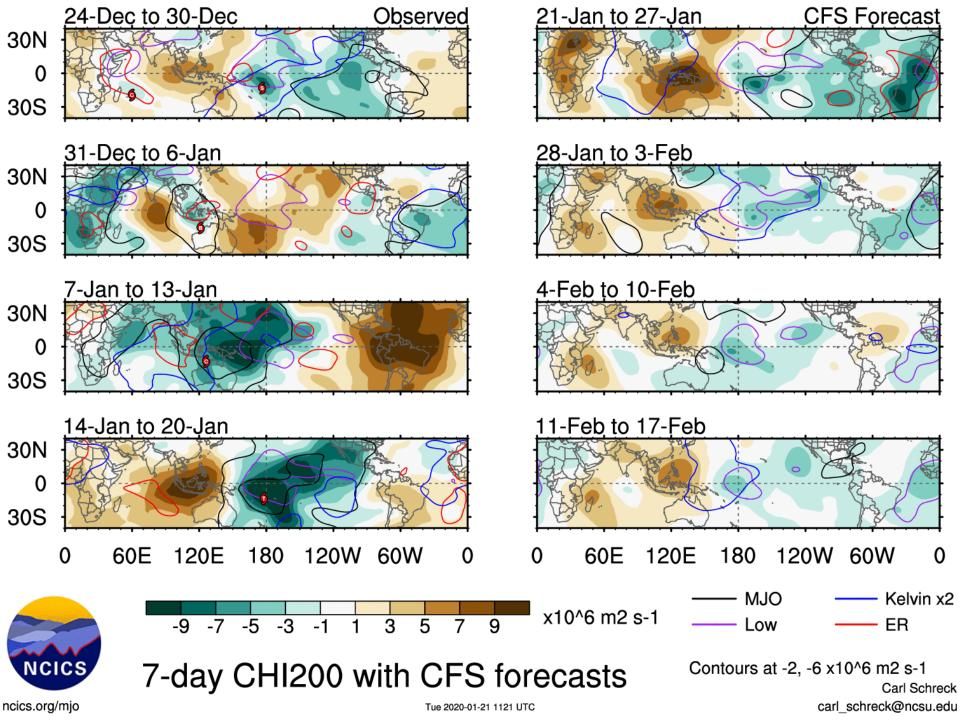


MJO Observation/Forecast



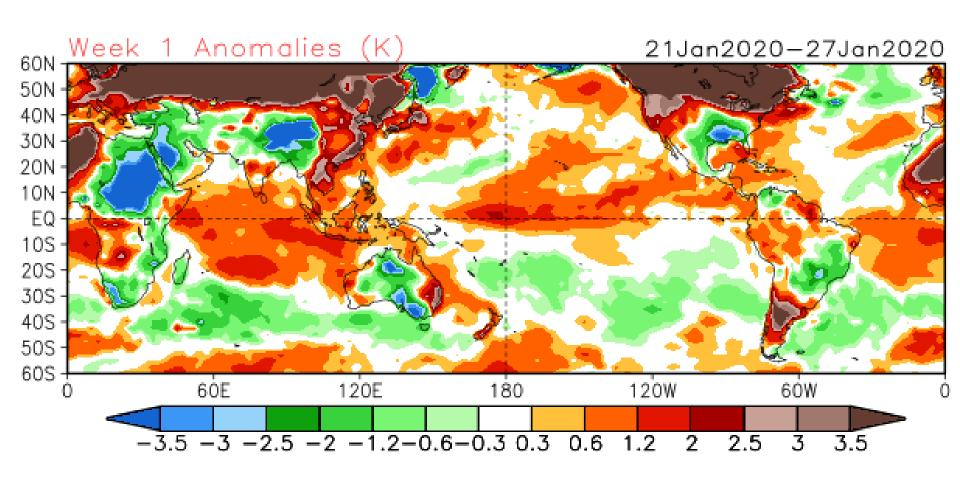
Amplitude of the MJO forecast to decrease during Week-1.

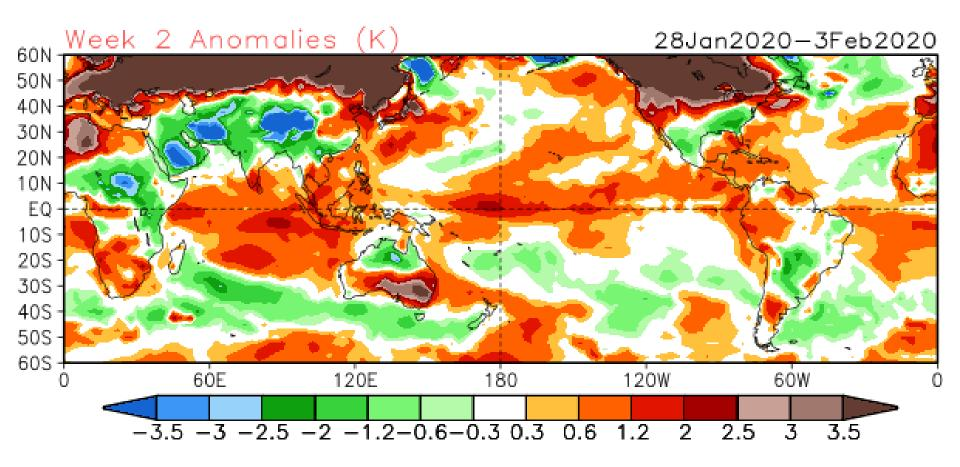
Enhanced convection remaining nearly stationary across the Pacific during the next two weeks.



GFS Total Accumulated Precipitation (mm) from 12z21Jan2020 to 12z29Jan2020 Init: 12z Jan 21 2020 Forecast Hour: [192] valid at 12z Wed, Jan 29 2020 TROPICALTIDBITS.COM 10S 20S · 30S 40S · 0.2 110F 120F 130F 150E 1/0F

CFSv2 Weeks 1 & 2 Tsfc 16 Member Ensemble Mean Forecast from 20Jan2020







MEDIUM

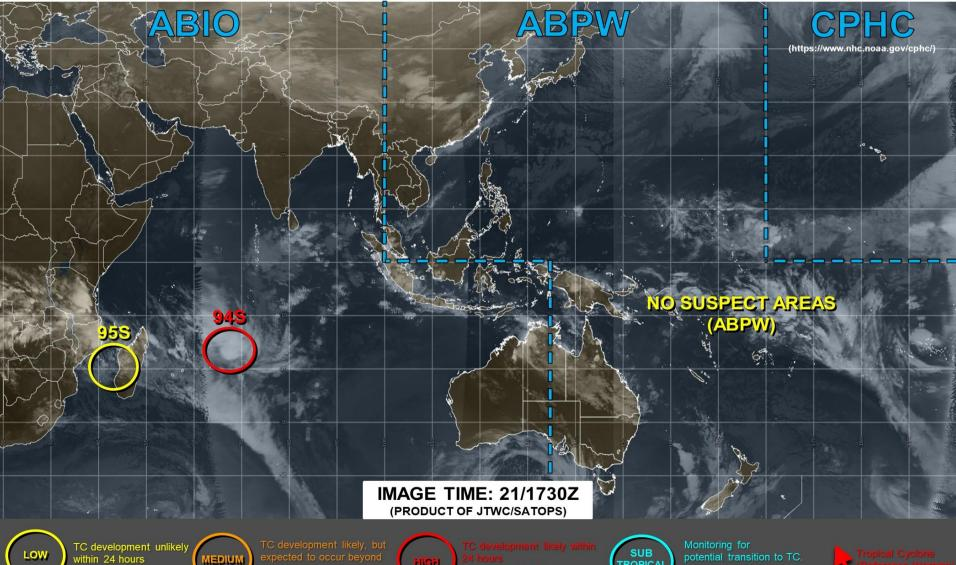
JOINT TYPHOON WARNING CENTER

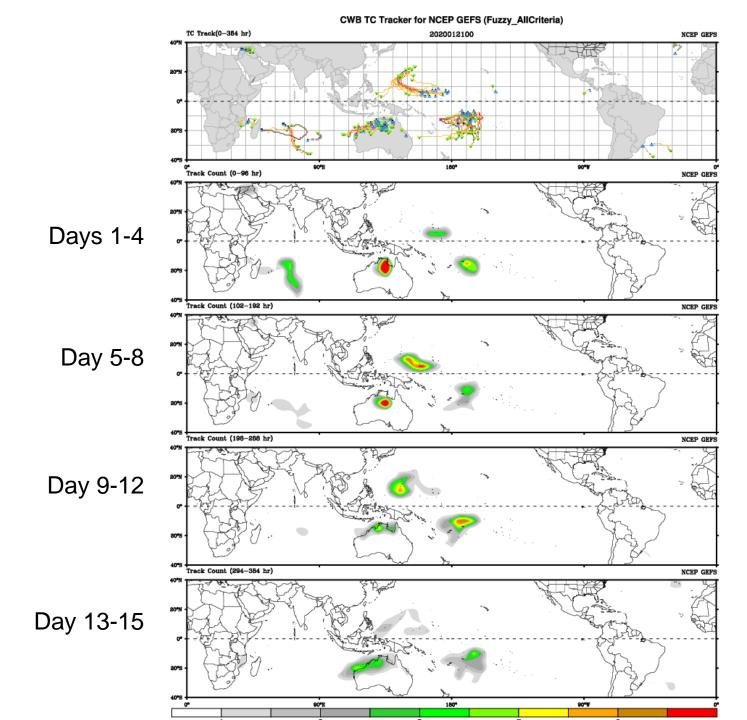


potential transition to TC.

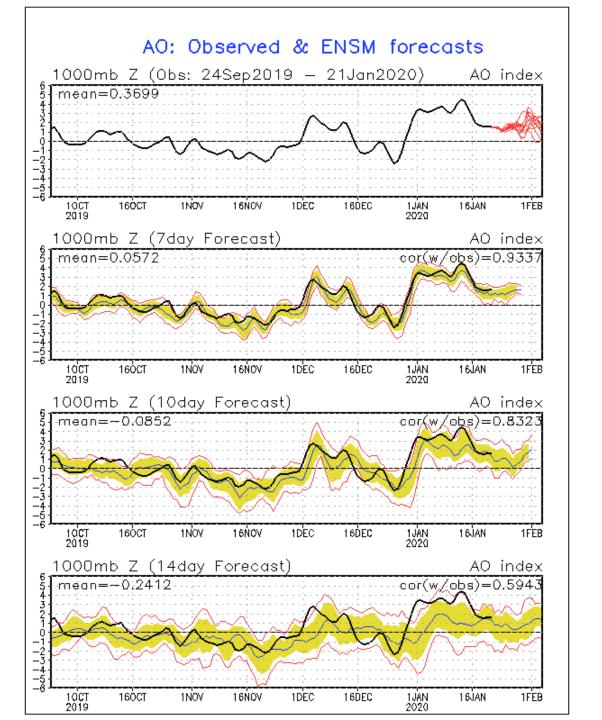
tropical transition probability

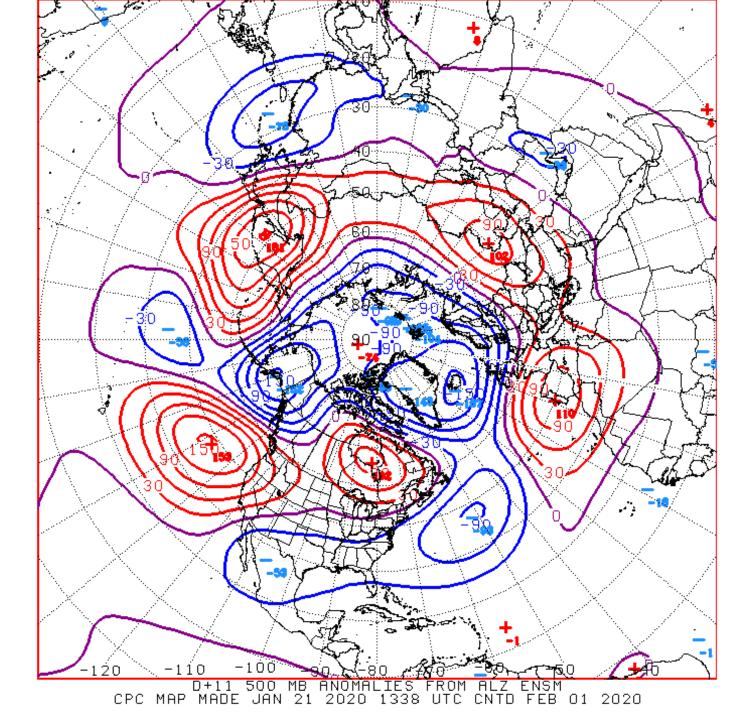
TROPICAL



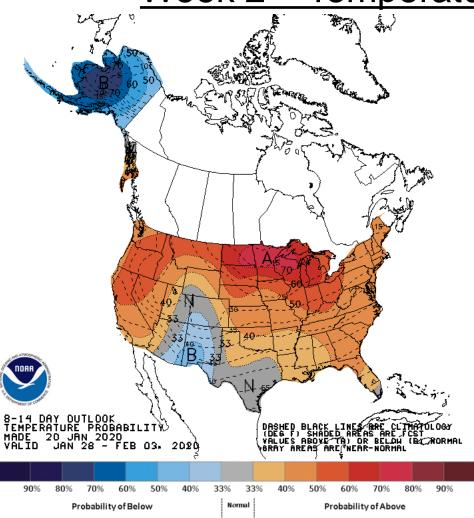


Connections to U.S. Impacts

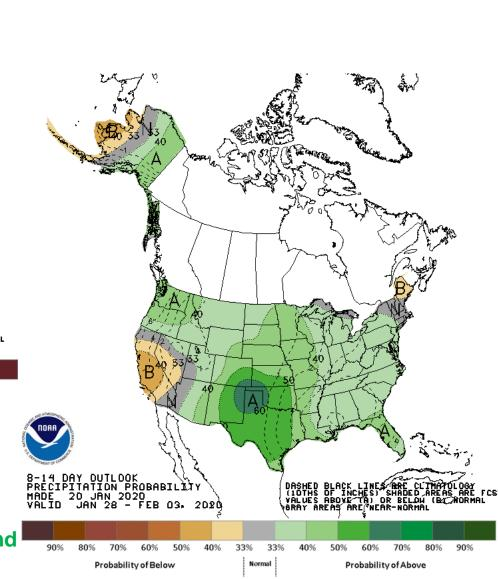




Week 2 - Temperature and Precipitation



- Near record cold in Alaska
- Above normal temps for most of CONUS
- Wet pattern with enhanced Pacific flow and active southern stream





Global Tropics Hazards and Benefits Outlook - Climate Prediction Center







Week 2 - Valid: Jan 29, 2020 - Feb 04, 2020



Confidence Produced: 01/21/2020

Forecaster: Pugh

Tropical Cyclone Formation Development of a tropical cyclone (tropical depression - TD, or greater strength).

Above-normal temperatures 7-day mean temperatures in the upper third of the historical range.

Below-normal temperatures 7-day mean temperatures in the lower third of the historical range.

Product is updated once per week, except from 6/1 - 11/30 for the region from 120E to 0, 0 to 40N. The product targets broad scale conditions integrated over a 7-day period for US interests only. Consult your local responsible forecast agency.











